



ABSORB LMS

CADET ACHIEVEMENT CURRICULUM GUIDE

TABLE OF CONTENTS

Introduction	2
Inside an Achievement	3
Required Leadership and Aerospace Modules	
Optional Honor Credit Modules	4
Resources	5
Out of Order Aerospace Modules	6
Overview	e
How to Check Your Promotion Requirements	6
How to Find a New-to-You Aerospace Module	6

CADET ACHIEVEMENT CURRICULUM

INTRODUCTION

In Absorb, all items necessary for a cadet to work on their current achievement are housed in that Achievements' Curriculum. The example for Achievement 3 is seen below.




INSIDE AN ACHIEVEMENT

Within the achievement there are four key areas that cadets will want to familiarize themselves with in the achievement. The Course Content tab will provide information and details on all requirements activities, and pre-requisites for advancement.



ACHIEVEMENT 3

Congratulations on completing Achievement 2! Check out the Cadet Achievement card on this page (also in your Cadet Personal Tracker) to see what st needed for this next promotion.



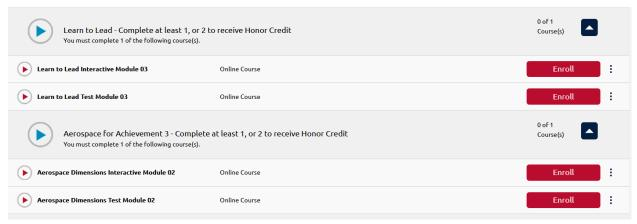
ONLINE OBJECTIVES

Complete your online leadership and aerospace requirements below.

AEROSPACE ORDER

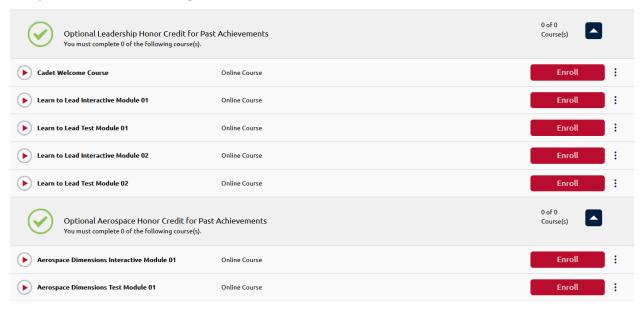
REQUIRED LEADERSHIP AND AEROSPACE MODULES

The next section will show course modules that are required to complete the achievement. You can see that they are required by the silver circles with blue play buttons. Each grouping will show you both the Interactive and Test modules and indicate that you must complete at least 1 of the following courses.



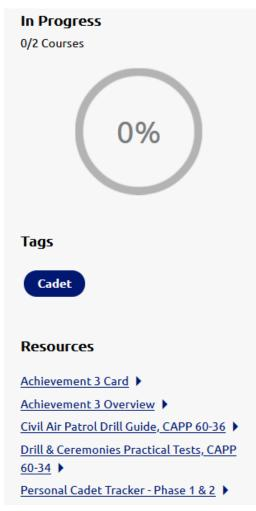
OPTIONAL HONOR CREDIT MODULES

The following section will show you all the prior achievement modules that are available to be completed for honor credit or personal test review. You can note that these are optional by the Green Check mark on that particular grouping, as well as the message that you must complete 0 of the following courses.



RESOURCES

The resources section of the page will give you links and downloads for important guides, information, and overviews related to that particular achievement.



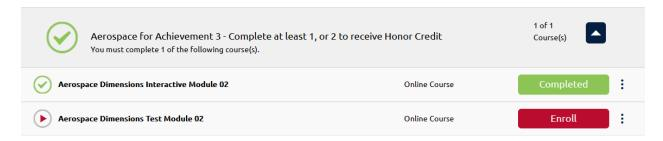
OUT OF ORDER AEROSPACE MODULES

OVERVIEW

With the launch of Absorb, Aerospace Education Modules now need to be completed in numerical order. This ensures clarity and consistency for cadets, establishing a shared foundation in basic aerospace principles.

For most cadets, this means one less decision to worry about when pursuing Achievements. But if you've completed some modules out of order, here's what you will need to do.

Every Achievement requires an aerospace module that has not previously been completed. Your Achievement in Absorb might prompt you to complete Aerospace Module 02, for example. However, if you've already finished Aerospace Dimensions Module 02 for an earlier achievement, you will see it listed here as "completed." You may still need to complete a new-to-you aerospace for your promotion requirement even though Absorb says you are complete.



HOW TO CHECK YOUR PROMOTION REQUIREMENTS

Cadets can check their <u>Cadet Promotions Track Report</u> in eServices > Cadet Programs to see which aerospace modules they have already completed for each Achievement and if they need credit for their current Achievement.

HOW TO FIND A NEW-TO-YOU AEROSPACE MODULE

You'll just need to head to the Optional Honor Credit section of the achievement and choose one of the available modules there. The system will show 0 of these courses are required, but because your modules are out of order, you do need to complete one of the module(s) listed on this screen to get back on track.

